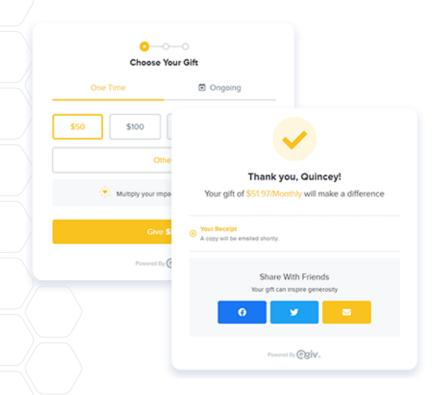




Why?





54.8%

of donors prefer going online to make their donation



83%

of people who land on your main donation page won't end up making a donation

Staying on top of emerging trends will help you secure more donations and stay ahead of donor expectations!





6 +

Speed impacts conversion rates

Speed directly correlates to improved conversion rates and more funds for your organization.

Page speed has a major impact:

-4.42%

for every additional second of load time, conversion rates drop by 4.42% on average

0-2 seconds

The highest conversion rates occur on pages that load between 0-2 seconds

The length of your form matters too:

Long forms are visually overwhelming

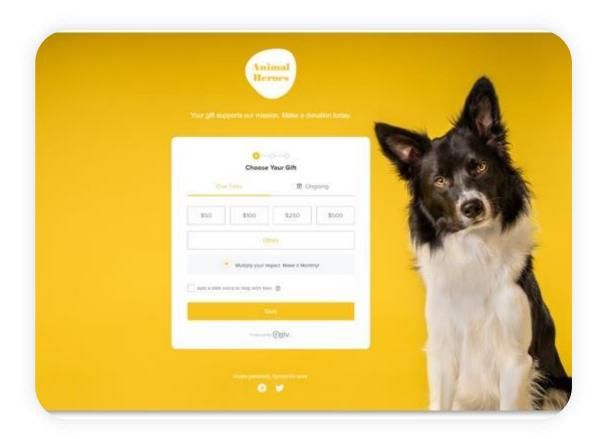
Splitting the donation process into pieces makes it easier for people to **stay focused**





How to improve speed

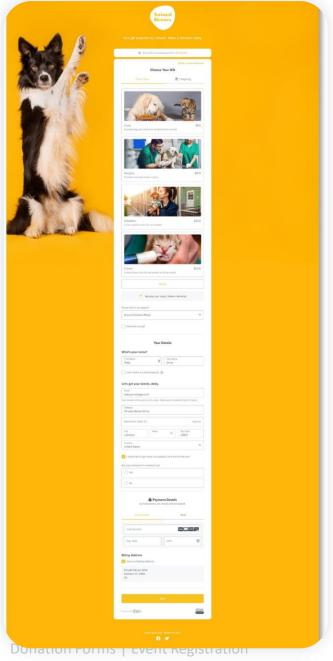
- + Remove excess fields
- + Focus on the "mobile first" strategy
- + Provide fast payment options
 - Express Donate
- + Minimize the **total number of images**
- + Use image optimizers
- + Use multi-step forms to "chunk" the giving process

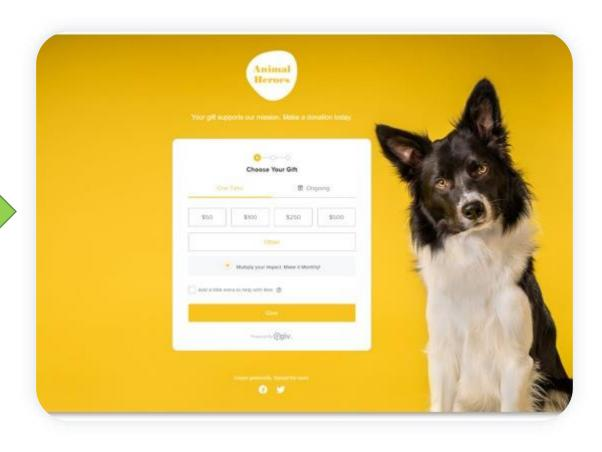










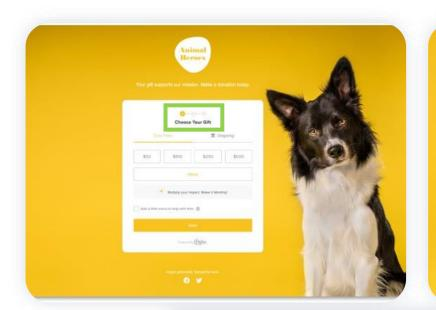


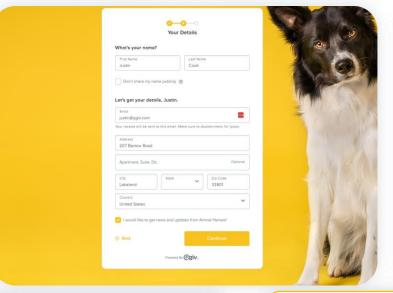


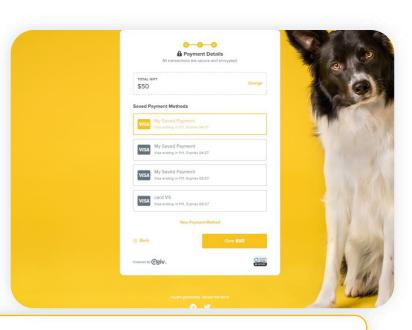




Chunking improves conversion rates







Finishing one "step" before moving onto the next **solidifies a donor's decision** to give

Moving from one step to the next helps build "cognitive momentum"









Improve donor retention through personalization

Personalization engages donors and builds deeper, meaningful relationships.



Donors want to feel valued!13% of donors stop giving because they weren't thanked.

Personalization **builds connections with donors.** 18% of donors stop giving because of poor service or communication.

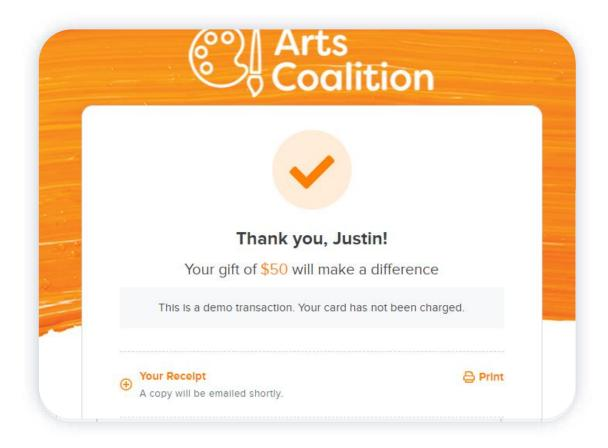
Donors are **more likely to stay engaged** with your organization. 36% stop giving because they start giving to another.





How to add personalization

- + Use personalization tokens
- + Dynamically suggest donation amounts
 - "Smart Amounts"
- + Customize confirmation pages and thank you emails
- + Build **donor lists** for future segmented communications









6

Convenient payments improve conversion rates

When donors see their preferred payment method, they are more likely to give.

1-2

donors typically have 1-2 preferred payment methods

+30%

can increase conversion rates up to 30% with top payment methods added

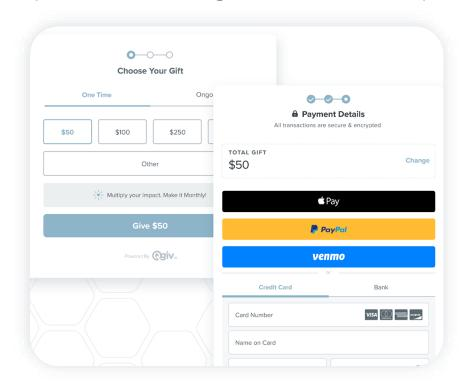






Multiple payment options

Empower donors to give based on their preferences with multiple payment options.



Flexibility **empowers donors to choose** how they give, no matter where they are

Digital wallets like, Apple Pay and PayPal/Venmo, **make the payment step fast**


Donors are **more willing to give** when they see their preferred giving options





What payment options to add

- + Major credit cards and eCheck
 - Visa, Mastercard, American Express, Discover
- + Add **popular digital wallets** such as:
 - Apple Pay
 - PayPal
 - Venmo
- + Offline donations or registrations









Recurring donors are important

Recurring donors give more and have higher retention rates compared to onetime donors.

+42%

monthly donors give about 42% more annually than one-time donors

90%

donor retention rate of monthly recurring donors

~52%

of millennials prefer to give monthly gifts instead of one large gift



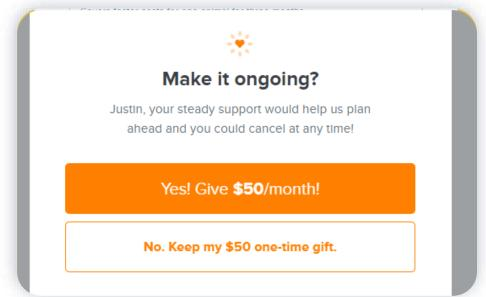


+

How to encourage recurring gifts

Give donors the option to make a recurring gift, even if they're only making a one-time gift.

- + Enable recurring gifts on your donation form
- + **DO NOT default** to recurring gifts
- + Include a **short**, **clear ask** for recurring gifts
- + Offer a **variety** of billing frequencies
- + Allow donors to select start and end dates
- + Use **subtle callouts** to encourage upgrades
- + As a final callout, use **recurring prompts**











8

Use trust indicators

These are very small details, but they're huge for your donors. Why?

- + Many donors worry about handing out
 personal information online
- + Data leaks are a thing, and **they are a pain** for everyone
- + It's a great way to **alleviate skepticism** and doubt









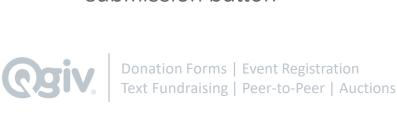
Use trust indicators

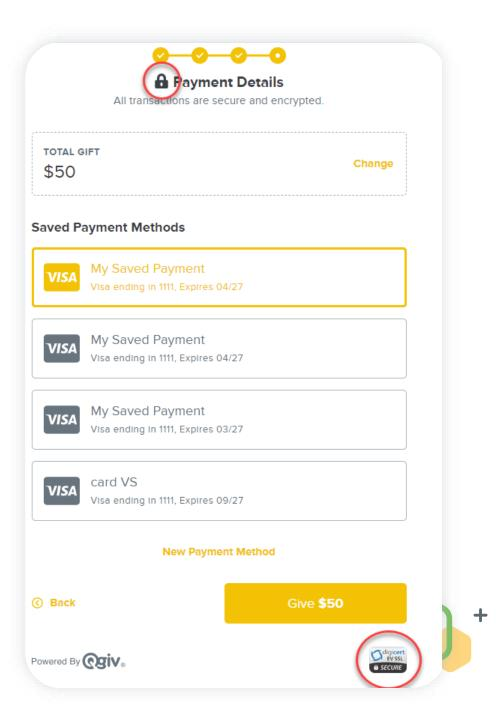
Foster feelings of security by **including security signals** on your donation page

+ Use https:// on your donation form

+ Include **lock icon** near payment info. NextAfter found this can increase donations by 95%.

+ Don't remove **security certificates**; leave them by the submission button







Use trust indicators

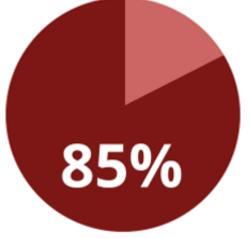
Where do you start?

+ Talk to your webmaster about security and having a secure page/site

+ Your donation form already includes a lock icon and security certificates!

+ Use Form Builder to add any additional trust indicators, badges, or other information





85% of all gifts are put back into life changing programs.



Make a secure online credit card donation. All contributions are tax deductible to the full extent allowed by law.



Thanks for watching!

Use the info below if you have any questions or want more best practices!

Have questions?

+ Email us at marketing@qgiv.com

Want more best practices and resources?

+ Click this link qgiv.com/blog for more best practices

Want to see Qgiv's donation forms in action?

+ Request a demo at qgiv.com/demo-request





